- E uropean
- M olecular
- **B** iology
- **O** pen
- S oftware
- S uite

http://emboss.sourceforge.net/ and CVS at Open Bio


## EMBOSS: History

- EMBOSS started in March 1996
- First requirements based on problems in existing commercial software, and needs for public source code
- First ajax library written August 1996
- 30 potential sites identified November 1996
- Wellcome Trust proposal February 1997 (Sanger, HGMP and EBI)
- Accepted August 1997
- Project started November 1997.
- EMBOSS 1.0.0 released on 15th July 2000.
- EMBOSS 2.0.0 released on 15th July 2002.
- EMBOSS 2.9.0 released on 15th July 2004.

## **EMBOSS:** Current status

- 200+ applications in EMBOSS
- 100+ applications in EMBASSY
- 40+ known interfaces
- 21,000 unique downloads
- 500,000 runs / month at RFCGR

## Hinxton Campus



# EMBOSS: Original Aims (1996)

- Developing new tools for sequence analysis
- Replacing popular but obsolete EGCG applications
- Integrating with public packages: SRS and ACEDB
- Integrating with popular user interface packages
- Integrating with other publicly available packages and tools
- Encouraging developers to use the EMBOSS libraries

# Original Target Users

Each of the following groups had their own special needs which EMBOSS aimed to satisfy:

- Sanger Centre genomic sequencing and analysis groups
- RFCGR/HGMP registered academic users (about 10,000)
- EMBnet service providers in 30 other countries with over 30,000 users
- Academic users everywhere
- Pharmaceutical and biotechnology industry
- Bioinformatics developers

## **EMBOSS:** Standards

- GPL/LGPL licensing
- All code in ANSI standard C
- Support for all common Unix platforms
- Choice of sequence formats
- Choice of database formats
- Site specific customising
- User interface definitions

### Software libraries

- AJAX
  - Strings, sequences, command-line, graphics API
- NUCLEUS
  - Algorithms
- Third party
  - Graphics
  - Xml

## **Code Documentation**

We have developed our own source code documentation standard

- Based on JavaDoc with extensions
- Automatic conversion to HTML
- Validation and correction daily
- Indexed in SRS srs.rfcgr.mrc.ac.uk and srs.ebi.ac.uk

Reset	Previ	ous Entry	Entry 5	of 9 from	n <u>Query 4</u> (Next En	try
Entry Information Entry from: <u>EFUNC</u>	Name Description	ajSeqRer Source file Reverses	e: ajax/a	ijseq.c	a nucleotide sequence	e provided as a string.
Entry Options	Input	Туре	Name	R/W	Comment	
Link to related		AjPStr*	pthis	Update	Sequence as a string	
	Returns	Туре	Comme	nt		
Save entry: Save		void				
View: (Printer Friendly)	Prototype	void 🖌	ajSe	qRever	seStr 🔻 ( <u>AjPSt</u>	r pthis);
	Body	ch	ar *cp; ar *cq; ar tmp;			
					pthis); <u>en</u> (*pthis) - 1;	
		wh {	*cp = *cq =	<u>ajSeqBa</u> ajSeqBa tmp;	a <u>seComp</u> (*cp); aseComp(*cq);	
		}	cp++; cq;			
		if	(cp == *cp =		<u>aseComp</u> (*cp);	
		}	turn;			

100

# **EMBOSS:** ACD Files

- AJAX Command Definition (ACD) files control all EMBOSS applications.
- ACD files are a complete user interface definition
- Simple syntax with dependencies
- Flexible command line syntax
- Automatic processing
- Information provided at startup
- Conversion for Web, GUI and other interfaces
- Developer tools: acdc, acdtrace, entrails
- QA testing tools: acdtable, acdvalid

## Example ACD file

This test file shows how dependencies are handled in ACD:

```
application: ajtest [ documentation: "Testing"
               group: "test" ]
sequence: sequence [ parameter: "y" ]
boolean: test [ default: "y" ]
float: fval [ standard: "y" default: "2.5"
              maximum: "100.0" ]
integer: aval [ default: "10"
                maximum: "$(sequence.length)" ]
integer: bval [ default: "$(aval)"
           maximum: "@($(aval.maximum)+1)" ]
outfile: out [ parameter: "y" ]
```

# **ACD** Processing

A single call (embInit) handles:

- Parsing the ACD file
- Parsing the command line
- Prompting the user
- Validation
- Opening files
- Reading sequences etc.

All values are treated as strings until they are used. All sequences are read, and passed as sequence objects. No further interaction with the user is expected.

## **EMBOSS:** Sequences

Uniform Sequence Address (USA): URL-style naming

### database : entryname

- embl : ecoompa
- swissprot-id : opsd\_bovin
- embl-acc : x13776

### format :: filename

- fasta :: /nfs/users/pmr/paamir.fa
- gcg :: ecoompa.em\_ba

### format :: filename : entryname

• fasta :: unfinished : AH6.1

### Also @listfile and asis::gctgactgactgatg

To be extended to LSIDs urn:lsid:emboss.org:dbname:entryname

## Seqret

Seqret is a very simple application

- It reads a sequence USA (in any format, from anywhere)
- It writes a sequence USA (in any format)

If you tell it the sequence has feature annotation:

- It reads the features (in any format)
- It writes the features (in any format)

Seqret has 13 lines of code

### The source code seqret.c

```
#include "emboss.h"
```

}

```
int main(int argc, char **argv) {
   AjPSeqall seqall;
   AjPSeqout outseq;
   AjPSeq seq = NULL;
   embInit("seqret", argc, argv);
   seqall = ajAcdGetSeqall ("sequence");
   outseq = ajAcdGetSeqout ("seqout");
   while (ajSeqallNext (seqall, &seq))
        ajSeqWrite (outseq, seq);
   ajSeqWriteClose (outseq);
   ajExit();
```

# **EMBOSS Quality Control**

- Nightly build with no compiler warnings
- 2,000 test runs (including expected fail conditions)
- 200 valgrind memory leak tests
- Code documentation validation and indexing
- ACD file validation
- ACD documentation completeness
- Program documentation: description, command line qualifiers, example run(s) and input/output files
- Web site updates

### **Composes** The Applications (programs)

#### Contents

- Introduction
- Groups of applications
- List of applications
- EMBASSY programs
- Proposed new applications

#### Introduction

The programs are listed in alphabetical order, divided into four sections. Look at the individual applications or go to the GROUPS page.

#### Applications in the <u>current release</u>

If you have any comments about any of the programs, mail the EMBOSS open discussion list <u>emboss@embnet.org</u>. Bug reports should be sent to the EMBOSS Support Team <u>emboss-bug@embnet.org</u>

Program name	Author(s)	Description	
aaindexextract	RFCGR	Extract data from AAINDEX	
abiview	RFCGR	Reads ABI file and display the trace	
acdc	Sanger	Tests definition files for any EMBOSS application.	
antigenic	RFCGR	Finds antigenic sites in proteins	
backtranseq	RFCGR	Back translate a protein sequence	
<u>banana</u>	Sanger	Bending and Curvature Plot in B-DNA	
<u>biosed</u>	RFCGR	Replace or delete sequence sections	
btwisted	RFCGR	Calculates the twisting in a B-DNA sequence	
<u>cai</u>	RFCGR	CAI codon usage statistic	
<u>chaos</u>	Sanger	Create a chaos plot for a sequence.	

### **Emboss PROTEIN MOTIFS**

Program name	Description		
antigenic	Finds antigenic sites in proteins		
<u>digest</u>	Protein proteolytic enzyme or reagent cleavage digest		
epestfind	Finds PEST motifs as potential proteolytic cleavage sites		
fuzzpro	Protein pattern search		
fuzztran	Protein pattern search after translation		
helixturnhelix	Report nucleic acid binding motifs		
oddcomp	Finds protein sequence regions with a biased composition		
patmatdb	Search a protein sequence with a motif		
patmatmotifs	Search a PROSITE motif database with a protein sequence		
pepcoil	Predicts coiled coil regions		
preg	Regular expression search of a protein sequence		
pscan	Scans proteins using PRINTS		
sigcleave	Reports protein signal cleavage sites		
meme	Motif detection		

### **Emboss** helixturnhelix

#### Function

Report nucleic acid binding motifs

### Description

helixturnhelix uses the method of Dodd and Egan and finds helix-turn-helix nucleic acid binding motifs in proteins.

The helix-turn-helix motif was originally identified as the DNA-binding domain of phage repressors. One alpha-helix lies in the wide groove of DNA; the other lies at an angle across DNA.

### Usage

Here is a sample session with helixturnhelix

```
% helixturnhelix
Report nucleic acid binding motifs
Input sequence(s): tsw:laci_ecoli
Output report [laci_ecoli.hth]:
```

<u>Go to the input files for this example</u> <u>Go to the output files for this example</u>

### **Command line arguments**

```
Standard (Mandatory) qualifiers:

[-sequence] seqall Sequence database USA

[-outfile] report Output report file name

Additional (Optional) qualifiers:

-mean float Mean value
```

Standard (Mandatory) qualifiers		Allowed values	Default
[-sequence] (Parameter 1)	Sequence database USA	Readable sequence(s)	Required
[-outfile] (Parameter 2)	Output report file name	Report output file	
Additional (Optional) qualifiers		Allowed values	Default
-mean	Mean value	Number from 1.000 to 10000.000	238.71
-sd	Standard Deviation value	Number from 1.000 to 10000.000	293.61
-minsd	Minimum SD	Number from 0.000 to 100.000	2.5
-eightyseven	Use the old (1987) weight data	Boolean value Yes/No	No
Advanced (Unprompted) qualifiers		Allowed values	Default
(none)			

#### Input file format

helixturnhelix reads one or more protein sequence USAs.

#### Input files for usage example

'tsw:laci\_ecoli' is a sequence entry in the example protein database 'tsw'

#### Database entry: tsw:laci ecoli

```
ID LACI_ECOLI STANDARD; PRT; 360 AA.
AC P03023; P71309; Q47338; 009196;
DT 21-JUL-1986 (Rel. 01, Created)
DT 01-NOV-1997 (Rel. 35, Last sequence update)
DT 15-DEC-1998 (Rel. 37, Last annotation update)
DE LACTOSE OPERON REPRESSOR.
GN LACI.
OS Escherichia coli.
OC Bacteria; Proteobacteria; gamma subdivision; Enterobacteriaceae;
OC Escherichia.
```

#### **Output file format**

The output is a standard EMBOSS report file.

The results can be output in one of several styles by using the command-line qualifier **-rformat xxx**, where 'xxx' is replaced by the name of the required format. The available format names are: embl, genbank, gff, pir, swiss, trace, listfile, dbmotif, diffseq, excel, feattable, motif, regions, seqtable, simple, srs, table, tagseq

See: http://emboss.sourceforge.net/docs/themes/ReportFormats.html for further information on report formats.

By default helixturnhelix writes a 'motif' report file.

**Output files for usage example** 

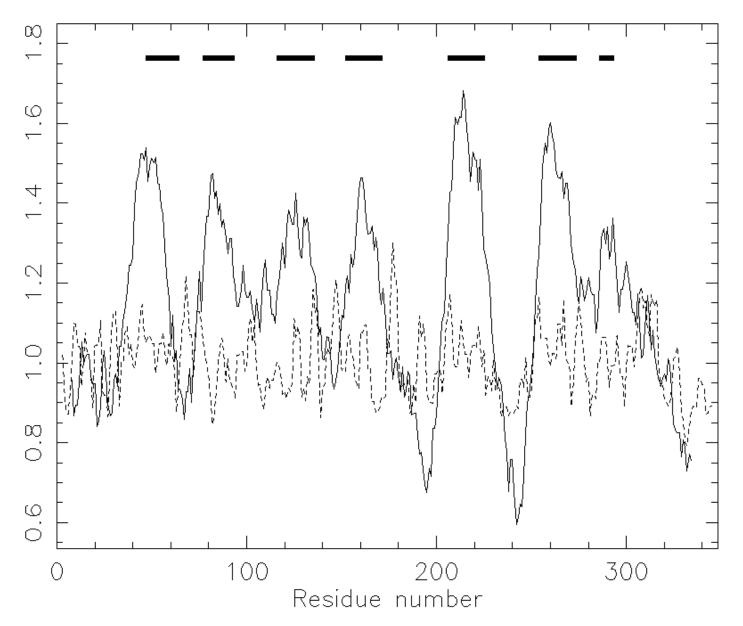
#### File: laci\_ecoli.hth


```
*********
# Program: helixturnhelix
# Rundate: Tue Apr 06 14:29:48 2004
# Report format: motif
# Report file: laci ecoli.hth
*************************************
# Sequence: LACI ECOLI from: 1 to: 360
# HitCount: 1
# Hits above +2.50 SD (972.73)
Maximum score at at "*"
(1) Score 2160.000 length 22 at residues 4->25
Sequence: VTLYDVAEYAGVSYQTVSRVVN
                       25
        4
Standard deviations: 6.54
  ______
```

PLplot

tmap (14/12/99)

•





### **Command Line**

EMBOSS has many possible command lines:

- Unix style
- % seqret

What sequence []: embl:paamir

Output file [paamir.fasta]:

```
% seqret embl:paamir -send 100 -auto
```

```
% seqret embl:paamir -se 100 -auto
```

% seqret -se 100 embl:paamir -auto

• GCG style

% seqret embl:paamir -send=100 -auto

### • VMS style

\$ seqret /SEQUENCE=EMBL:PAAMIR /SEND=100 /AUTO

## Web Interfaces

- We would like to fully automate the generation of "external application definitions" for the Web, GUI and other interfaces, including these collaborators:
- Pise (Catherine Letondal, Pasteur)
- AppLab (Martin Senger, EBI)
- W2H (DKFZ Germany)
- wEMBOSS (EMBnet Belgium+Argentina)
- SRS applications (LION Bioscience)
- BioNavigator (Entigen Australia)
- GCG SeqWeb (in-house pharma)

## Web interface (W2H)

Go to Go to Go to Advanced Exit	?		
Application antigenic	Help on antigenic		
Antigenic looks for potential antigenic regions using the method of Kol	laskar.		
Run Defaults Restore Save			
Run: ~just now ~daily ~weekly ~ monthly			
Begin End List item			
Prot Reverse I 0 I 0 J/prg/w2hdemo/w2h/htdoc:	s/tmp/up		
Command Line (parameters/options can only be set in the section(s) below):			
jantigenic .			
To characterization and T	(		
⊐ Output filename I			
Antigenicity data file Using: KOLASKAR.DAT			
- Antigementy data file Osnig. KOLASKAK.DAT			
Optional parameters			
	(		
3 16 Minimum length to report			

### Web interface (SRS)

Launch - Tiscali 10.0	
File Edit View Favorites Tools Help	Minimize
📀 Back + 💿 - 🖹 🗟 🐔 🔎 Search 👷 Favorites 🜒 Media 🍘 🎯 + 🌺 🖻 + 🥃	
Address 🕘 http://srs.ebi.ac.uk/srsbin/cgi-bin/wgetz?-page+Launch+-id+1g5Zt1NEFs1+-appl+antigenic+-launchFrom+top	🗸 🄁 Go 🛛 Links *
💯 🗗 - Type search here 🔻 🛇 Search Web   🦽 🙀 Radio 🥻 Music ᢞ Games 🧼 Sports 📎 News 🗞 Movies 🥓 HotStuff 🖘 TV/Celebs	
	-
SIS® EMBL-EBI Quick Search Library Page Query Form Tools Results Projects Views Databanks	
Reset Antigenic More Info	
Job Options	
Job name: temp	
Note: this tool is run by LSF batch queueing system. Enter 1 or more FASTA sequences :	
Name of the queue is	
extsrv_interactive -R "ebi2    linux" -L /bin/sh(batch).	
Parameter set options	
Save current parameter set	
as:	
or enter file name Browse	
Required Options	
Minimum length 6	
SRS Release 7.1.1 Copyright © 1997-2003 LION bioscience AG. All Rights Reserved. Terms of Use Feedback	
	💣 Internet
🛃 start 🔄 Google Search: 🗿 GNU General Pu 🔮 EMBOSS - Tiscai 🖉 Launch - Tiscai 🗐 Newc-04 🗐 TurkCourse	<ul> <li>15:57</li> </ul>

## **GUI** Interfaces

- Jemboss (RFCGR/HGMP Hinxton + Sanger Institute)
- Taverna (EBI)
- Luke McCarthy (PBI, Canada)
- Kaptain (Thomas Siegmund)
- Staden package (Kathryn Beal, LMB)
- CINEMA (EMBnet Manchester)

# GUI Interfaces: Luke McCarthy

EMBOSS GUI - Tiscali 10.0	- 7 🗙
File Edit View Favorites Tools Help	27
🎯 Back 👻 💿 - 😰 🙆 🏠 🔎 Search 👷 Favorites 🜒 Media 🤣 🎯 👻 🍓 🗹 - 📒	
ddress 🗃 http://bioinfo.pbi.nrc.ca:8090/EMBOSS/	🔁 Go Links »
Թ 🖬 🔻 <i>Type search here</i> 👻 🛇 Search Web   🌽 🐋 Radio 🔏 Music 🛃 Games 🥥 Sports 🗞 News 🍇 Movies 🥢 HotStuff 🖘 TV/Celebs	
Contracts         Check frage         Contracts         Check frage         Segond         Contracts         Check frage         Segond         Contracts         Check frage         Segond         Contracts         Check frage         Contracts         Check frage         Check frage         Contracts         Check frage         Con         Check fr	version 2.3.1
Report format: EMBOSS motif format	~
Done	
🖌 start 🖉 Google Search: 🦉 GNU General Pu 🦉 EMBOSS - Tiscali 🦉 EMBOSS GUI - T 🖳 Newc-04 📓 TurkCourse	15:59
	10.05

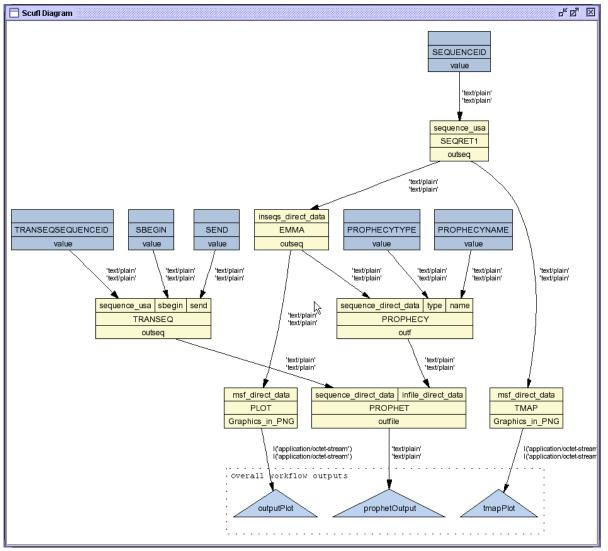
# GUI Interfaces: Kaptain

K EMBOSS	E an enders. Unified (modified)	14.5 0
Algement companyus	· En Est Seath Balances Diel Mapo Bedown	He's
Algement fot	<ul> <li>Untitled line 10, col 43, 3069 bytes</li> </ul>	XX personal
Algement rudiple	* CLUST(6, W(1,4) multiple negacines alignment	A spipwoni
S Algerant		REPARED of Mo-EN-Bar from 1 to 74
By Checking	De BAE 1 T-C-151.015-1.50-00.0111111.00	H THE PROPERTY OF AND DESCRIPTION AND ADDRESS OF ADDRES
Sa Estat Sa Englanna kinadrija	De PFE 1 H. D. HONEY IES-I S. DK-HORED IEKT LAPR.	
Tagan tates	De PFL 3 E RE-HIC ICE-SOM IN TEL KET WHIT	6 0 🚸 👔
a norraine.	XW Emma Malfiple alignment program interfate to ClassifW = 31.5	
tilelleir and 30		Contraction of the second seco
Nuclear and CPG	Matrix adjusted Private argument Amount Farest	TTP NT
Machelic acid eader	• Day converg providy (1900	
Akaclesic socid correption		
Nuclear acid para	. Rap enternian petatty 50	
<ul> <li>Nucleic acid methic</li> </ul>	Subathdas mater	The second se
Nucleic acid preses	DriA substatute exposes take which describes the similarity	THE PARTY OF
Machine acid problem	DIAA mutatization enGooring Table which describes the similarity	LAXT -
Standard: acid repeater	• Bas saparben defarte :=	
Aucieic acid textriction	* C End par superitor	
Manteic acid translation		R Parabart - Shows protein sequences in holices - 14221
Statleic acids mutation	• X Resider specific penalties	Plot suggradure
Nucleic acids transmiption	Section 100 Constraint weight	
Protogenty Protogenty	E Reduce pay parate to fuelyable values	Sapa In 🖉 Lava 🖡 🖉
Protein 30		Sauras Diaronta Octavata
g Prinen 30 Prinen contestiet:	Hodenstein registrate GPS/DED/R	
S Protein composition	<ul> <li>Particle strangenetics of delayer some series (W)</li> </ul>	
B Proteintrutation	Post educer a citra education 1 - 18	Amphysics
Protectorility	A GATTAGEO ALC	Piore position 1 to 24
W Little daf abana	Multiple sequence Me	interpretation and and and and and and and and and an
EM0055-Launchet	Perseingent Projekte perhapspelaritera tana	farrar
and the second	With routiple algorant to:	ngat suto -
Showith . List available		Organita Galage PS +
		Cand La
	Convert Works the designant like to	inguança Ne
anti N OK-	EVEL	Constructed Property and and an electronic factor
pentaenik Ni OK	Cerse .	and the state of t
TRUCK P. OK C	EASE But super Dian Link   Cantal	Write surpart to
	6 SASS But evens Show Melb Canval	
awardan c. for the P	n. oniog	
They wanted	Careed 1	Responsed Canad
Ind Contractor		Contraction 1 1 1 1 1 1 1 1 1 1 1 1 1 1 1 1 1 1 1

### **GUI Interfaces: Jemboss**

-		Jemboss	
File Preference	es <u>T</u> ools <u>H</u> elp		
ALIGNMENT	CPGPLOT		
DISPLAY	Plot CpG rich area	s	
EDIT	input section		
ENZYME KINETICS		e as:	
FEATURE TABLES	4	entry or () paste or () list of files	
HMM			
INFORMATION	Sequence Filename		
NUCLEIC	embl:hsfau	Browse files	
PHYLIP			
PHYLOGENY			
PROTEIN	Input Sequence	Options	Reset
UTILS			
GoTo: cpgplot		LOAD SEQUENCE ATTRIBUTES	
cai			
chaos	required section		
charge	400	Window size	
checktrans		100 (min:1 max:518 default:100)	
chips cirdna		Window shift increment	
cilulia codomp	1	(min:1 max:100 default:1)	
coderet			
complex	200	Minimum length of an island	
compseq		(min:1 max:518 default:200)	
compseq cons	0.6	Minimum observed/expected	
cons		(min:0, max:10, default:0.6)	
Jondeus	3		and the second sec
cpgplot	- *	(No Current Jobs)	interactive 🔻 🥦

### GUI Interfaces: Taverna



## **Other Interfaces**

- SoapLab/Taverna Web Services (Martin Senger, EBI)
- BioMoby-S Web Services (Martin Senger, EBI)
- SRS 7.x APIs: Perl, C++, Java (Lion Bioscience)
- Other companies with EMBOSS integrated: Turboworx, MetaLife, InforSense, ...
- AppLab CORBA (Martin Senger, EBI)
- BioPerl
- Staden SPIN and SPIN2
- Other academic projects ...

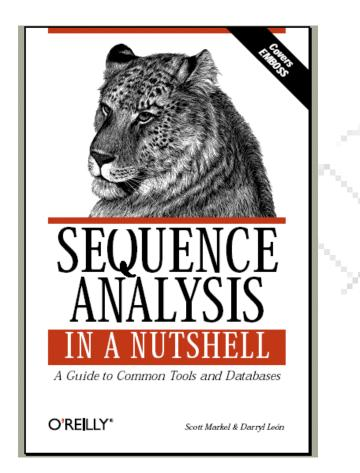
# Adding to EMBOSS


- All contributions are welcomed
- Applications must be linked to the EMBOSS libraries
- For now, code should be in ANSI C or C++
- Preferably under a GPL licence, but ...
- The "EMBOSS Associated Applications Directory" covers software as separate packages, or contributed with non-GPL licences
  - MSE, TOPO, EMNU, PHYLIP
  - MEME, ESIM4, HMMER
  - DOMAINATRIX (Jon Ison)
  - PHYLIPNEW (phylip 3.6)
  - APPENDIXD
- (Even commercial software could be included)
- (But companies may prefer to use the GPL licence)

# Technical Support

- All EMBOSS code is fully tested program examples etc.
- Memory leaks are tested and fixed before each release
- All EMBOSS code is fully and automatically documented.
- Emboss-bug mailing list support group with expertise in software installation and maintenance.
- Emboss-dev developers mailing list
- Emboss users mailing list
- RFCGR/HGMP and EMBnet bioinformatics training courses.
- Program documentation generated and checked.
- Series of books in preparation (for June 2005).
- Sourceforge trackers for bugs and feature requests

### **EMBOSS Books**







Rodger Staden, David P. Judge, and James K. Bonfield

## Disaster proof software licences



## Disaster proof software licences

- 1996 EMBOSS started by Peter Rice (Sanger) and Alan Bleasby (SEQNET Daresbury), in collaboration with Thure Etzold (EBI)
- 1997 funding approved by the Wellcome Trust
- 1998 SEQNET relocated to Hinxton (HGMP)
- 1999 Thure goes to LION Bioscience
- 2000 Peter leaves Sanger EMBOSS goes to Alan at HGMP
- 2001 LION (Peter) adds EMBOSS to SRS and updates EMBOSS
  - CCP11 funding for EMBOSS development
- 2002 Peter leaves LION
- 2003 Peter joins EBI integrating EMBOSS in myGrid services
  - Medical Research Council terminates funding for Rodger Staden
  - HGMP is renamed after Rosalind Franklin

## Disaster proof software licences

- 1996 EMBOSS started by Peter Rice (Sanger) and Alan Bleasby (SEQNET Daresbury), in collaboration with Thure Etzold (EBI)
- 1997 funding approved by the Wellcome Trust
- 1998 SEQNET relocated to Hinxton (HGMP)
- 1999 Thure goes to LION Bioscience
- 2000 Peter leaves Sanger EMBOSS goes to Alan at HGMP
- 2001 LION (Peter) adds EMBOSS to SRS and updates EMBOSS
  - CCP11 funding for EMBOSS development
- 2002 Peter leaves LION
- 2003 Peter joins EBI integrating EMBOSS in myGrid services
  - Medical Research Council terminates funding for Rodger Staden
  - HGMP is renamed after Rosalind Franklin
- 2004 April 1st: RFCGR to be closed by MRC within 15 months
- All the code is still licensed to everyone under GPL.



news • what? • apps • docs • frontends • get • admin developers • support • co-ordination • licence • credits



latest stable release: 2.9.0

The EMBOSS project gratefully acknowledges the support of CCP11.

#### Latest news about EMBOSS

News page

#### Important

The UK Medical Research Council is to close the Research and Bioinformatics Divisions of the RFCGR (the current home of EMBOSS) in the middle of 2005. The MRC Press Office has stated:

"All MRC can say at this stage is that Council have made a decision to close the Research and Bioinformatics Divisions. However, the Director has been asked to draw up a closing down plan for consideration by Council in July."

This action will more than halve the current core development team and will therefore adversely affect the development and support of EMBOSS.

We hope that alternative sources of funding can be found. We will keep you informed of further developments.

#### EMBOSS Survey 2004

It would help the EMBOSS project tremendously if you complete this survey.

This will help us to both gain support for EMBOSS and to steer the future development of the project down lines suggested by you.

We will keep you informed of further developments.

## EMBOSS Survey

- First responses:
  - 405/471 do use EMBOSS
  - Of these, 403/405 users find it valuable
  - 397/471 may attend a users course
  - 196/471 " " a developers course
  - 422/471 want EMBOSS for free
  - But 49/471 were "not sure"
  - 415/471 preferred public funding for EMBOSS
  - 56/471 preferred part industry funding
  - .... Now we will ask industry ...

# **EMBOSS** Phase Three

- Now on emboss.sourceforge.net and open-bio
- Coordinated by EBI et al. from end July 2005
- Various funding options under consideration
- Books in preparation by the EMBOSS Team (summer 2005)
- New applications
- Non-sequence input and output datatypes (MicroArray, ChemBoss)
- New graphics libraries
- New database access methods (B+ tree indexing)
- Life Science identifiers
- Ontologies: The ACD Ontology "TAO" and RDF templates in ACD
- New user interfaces
- Closer integration with workflows and web/grid services
- ... And much, much more ...
- And possibly commercial sponsorship

## **EMBOSS** in Industry



# **EMBOSS** in Industry

- Large companies (e.g. big pharma) with in-house bioinformatics groups
- Small biotechs with no in-house expertise
- Bioinformatics solution providers
- Bioinformatics service providers
- Workflow/pipeline software providers
- Hardware manufacturers
- Providers of operating systems and office software

## **EMBOSS** in Academia

- Current EMBOSS user community
- Former RFCGR service users
- UK university bioinformatics services

• Needs for software, support, training, custom developments, user forums, developer workshops, etc. ...

## Acknowledgements

- HGMP: Alan Bleasby, Jon Ison, Tim Carver, Hugh Morgan, Claude Beesley, Lisa Mullan, Damian Counsell, Gary Williams, Val Curwen, Mark Faller, Sinead O'Leary, Thon deBoer, Martin Bishop
- EBI: Peter Rice, Martin Senger, Tom Oinn, Jaina Mistry, Rodrigo Lopez, Sharmilla Pillai
- LION: Thomas Laurent, Bijay Jassal, Thure Etzold
- Sanger Centre: Ian Longden, Richard Bruskiewich, Simon Kelley
- National bioinformatics service providers in: Norway, Spain, Italy, Netherlands, Germany, Belgium, Russia, China, Canada, Australia, and Manchester
- Others: Catherine Letondal, Don Gilbert, Rodger Staden, Bill Pearson, ....